

THE UNIVERSITY OF BRITISH COLUMBIA

# Introduction to Cryptography

EECE 412

### Module Outline

- Historical background
  - Classic ciphers
  - One-time pad
- The Random Oracle model
  - Random functions: Hash functions
  - Random generators: stream ciphers
  - Random Permutations: block ciphers

### learning objectives

#### each student should be able to:

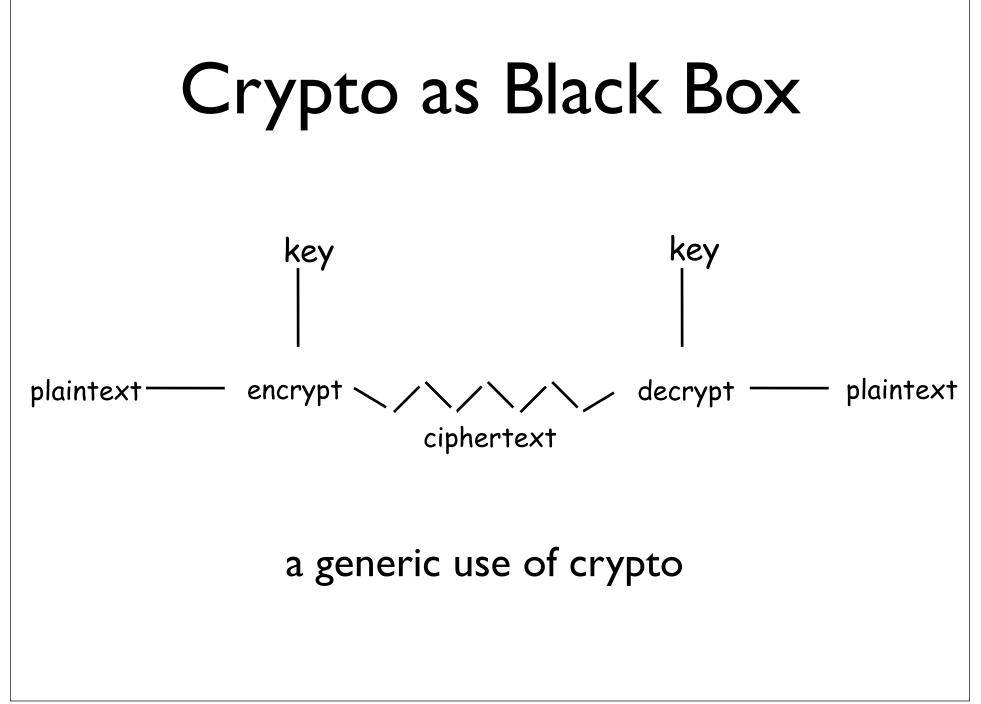
- explain classic ciphers covered in the lectures
- encrypt and decrypt using these classic cyphers
- break classic ciphers (home assignment #2)
- explain one-time-pad and encrypt/decrypt wit it
- explain the Random Oracle Models for hash function, stream cipher, and block cipher

# Crypto

- **Cryptology** The art and science of making and breaking "secret codes"
- Cryptography making "secret codes"
- Cryptanalysis breaking "secret codes"
- **Crypto** all of the above (and more)

# How to Speak Crypto

- A cipher or cryptosystem is used to encrypt the plaintext
- The result of encryption is *ciphertext*
- We *decrypt* ciphertext to recover plaintext
- A key is used to configure a cryptosystem
- A symmetric key cryptosystem uses the same key to encrypt as to decrypt
- A *public key* cryptosystem uses a *public key* to encrypt and a *private key* to decrypt



### basic assumptions in crypto

- assumptions
  - I. The system is completely known to the attacker
  - 2. Only the key is secret
- Also known as Kerckhoffs Principle
  - Crypto algorithms are not secret

### Kerckhoff's Principle

"The security of a cryptosystem must not depend on keeping secret the crypto-algorithm. The security depends only on keeping secret the key"

> Auguste Kerckhoff von Nieuwenhof Dutch linguist 1883

### basic assumptions in crypto

- assumptions
  - I. The system is completely known to the attacker
  - 2. Only the key is secret
- Also known as Kerckhoffs Principle
  - Crypto algorithms are not secret
- Why do we make this assumption?
  - Experience has shown that secret algorithms are weak when exposed
  - Secret algorithms never remain secret
  - Better to find weaknesses beforehand

### Historical Background

To read:

- Stamp: all of chapter 2 except 2.3.6 & 2.3.8, which are optional reading
- Anderson: 5.1 & 5.2

## two types of ciphers

- substitution
- transposition

#### Letter Indices in English Alphabet

A	В	С	D	Е	F	G	Н	Ι	J	К	L	Μ
0	I	2	3	4	5	6	7	8	9	10		12
N	0	Р	Q	R	S	Т	U	V	W	X	Y	Z

13 14 15 16 17 18 19 20 21 22 23 24 25

### Caesar Cipher

- Plaintext is HELLO WORLD
- Change each letter to the third letter following it (X goes to A,Y to B, Z to C)
  - Key is 3, usually written as letter 'D'
  - C = P + K mod 26
- Ciphertext: KHOOR ZRUOG
- Plain HELLOWORLD
- Key DDDDDDDDD

Cipher KHOORZRUOG

#### a simple attack

- how to attack Caesar Cipher?
- exhaustive/brute-force (key) search
- with 26 keys, how many attempts on average?
- Trudy can try 2<sup>40</sup> candidates/second
- 2<sup>56</sup> -- 18 hours
- 2<sup>64</sup> -- 6 months
- how to increase key space for substitution cipher?

# Monoalphabetic Substitution Cipher

Invented by Arabs in 8th or 9th centuries

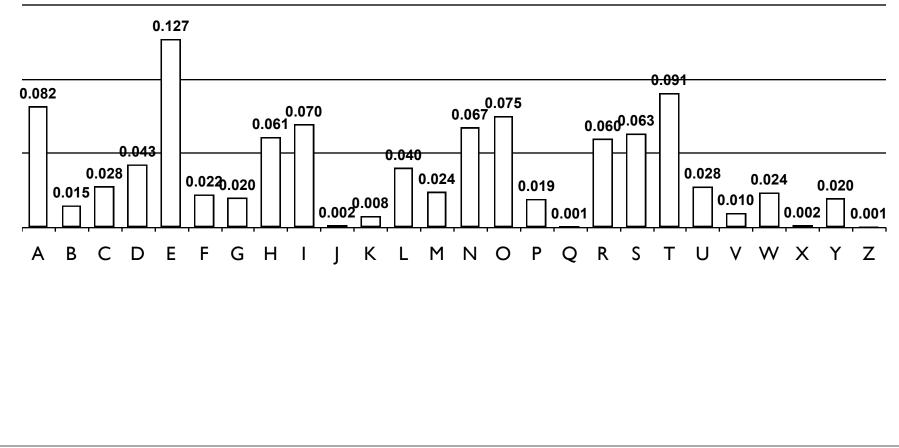


Plain HELLOWORLD

Key

Cipher AGVVYEYZVS





## Polyalphabetic Vigenère Cipher

proposed by Blaise de Vigenere from the court of Henry III of France in the sixteenth century

Like Cæsar cipher, but use a phrase

- Example
  - Message: TO BE OR NOT TO BE THAT IS THE QUESTION
  - Key: RELATIONS
  - Encipher using Cæsar cipher for each letter:

Plain TO BE OR NOT TO BE THAT IS THE QUESTION Key RELATIONS RELATION SRELATIONSREL Cipher KS ME HZ BBL KS ME MPOG AJ XSE J CSF LZSY



THE UNIVERSITY OF BRITISH COLUMBIA

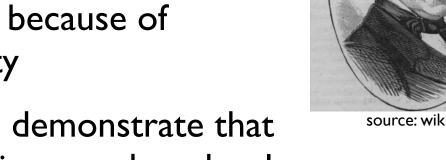
# Playfair Cipher

## background

- encrypts pairs of letters (digraphs), instead of single letters
  - ~600 possible digraphs rather than the 26 possible monographs
- was used for tactical purposes by
  - British forces in the Second Boer War (in South Africa) and in World War I
  - the Australians and Germans during World War II

#### anecdotal history

- invented in 1854 by Charles Wheatstone
- rejected by the British Foreign Office when it was developed because of its perceived complexity



 Wheatstone offered to demonstrate that three out of four boys in a nearby school could learn to use it in 15 minutes



source: wikipedia.org

- the Under Secretary of the Foreign Office responded: "That is very possible, but you could never teach it to attachés."
- named after Lord Playfair who promoted the use of the cipher

### setting up the cipher

- 5 x 5 table
- example key:
  "playfair example"
- drop any duplicate letters
- fill the remaining of the letters from the English alphabet / one letter
  (J or Q)

Ρ	$\mathbf{L}$	AYFA
Ι	R	E X A M PLE
В	С	D EF G H I=J
$\mathbf{K}^{\text{L}}$	MN	<b>O P Q R S</b>
Т	U	<b>V W</b> xy <b>Z</b>

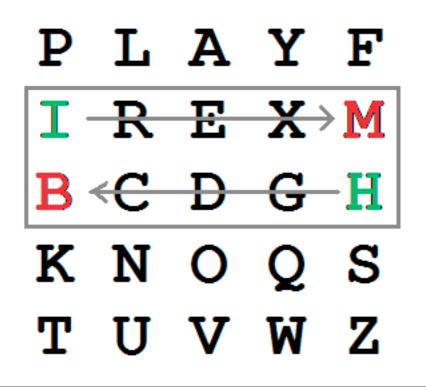
source: wikipedia.org

#### encryption overview

- I. break the plain text into <u>digraphs</u>
  - I. split double letters with "X", e.g., "EE" -> "EXE"
  - 2. append "X" if odd number of characters.
  - 3. "Hide the gold in the tree stump" becomes "HI DE TH EG OL DI NT HE TR EX ES TU MP"
- 2. map each digraph out using the table

# mapping rules

If a pair forms a rectangle, replace it with letters from the opposite corners on the same row.





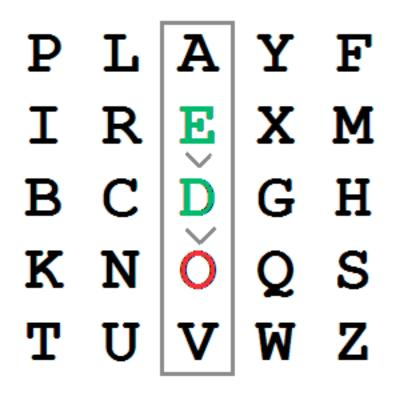
Shape: Rectangle Rule: Pick Same Rows, Opposite Corners



source: wikipedia.org

# mapping rules

If the letters appear on the same column of your table, replace them with the letters immediately below respectively.



DE

Shape: Column Rule: Pick Items Below Each Letter, Wrap to Top if Needed

OD

source: wikipedia.org

Ρ	L	Α	Y	F
	R	Ε	Х	Μ
В	С	D	G	н
К	Ν	0	Q	S
Т	U	V	W	Ζ

#### "HI DE THEGOLDINTHETREXESTUMP" "BM OD ??...

Ρ	L	Α	Y	F
I	R	Ε	Х	Μ
В	С	D	G	н
К	Ν	0	Q	S
Т	U	V	W	Ζ

#### "HI DE THEGOLDINTHETREXESTUMP" "BM OD ZB ? ? ...

Ρ	L	Α	Y	F
	R	Ε	Х	Μ
В	С	D	G	н
К	Ν	0	Q	S
Т	U	V	W	Ζ

#### "HI DE THEGOLDINTHETREXESTUMP" "BM OD ZB XD ? ? ...

Р	L	Α	Y	F
Ι	R	Ε	Х	Μ
В	С	D	G	н
К	Ν	0	Q	S
Т	U	V	W	Ζ

#### "HI DE THEGOL DINTHETREXESTUMP" "BM OD ZB XD NA ?? ...

Р	L	Α	Y	F
Ι	R	Ε	Х	Μ
В	С	D	G	н
К	Ν	0	Q	S
Т	U	V	W	Ζ

#### "HI DE THEGOL DINTHETREXESTUMP" "BM OD ZB XD NA BE ? ? ...

Р	L	Α	Y	F
Ι	R	Ε	Х	Μ
В	С	D	G	н
К	Ν	0	Q	S
Т	U	V	W	Ζ

#### "HI DE THEGOL DINTHETREXESTUMP" "BM OD ZB XD NA BE KU ? ? ...

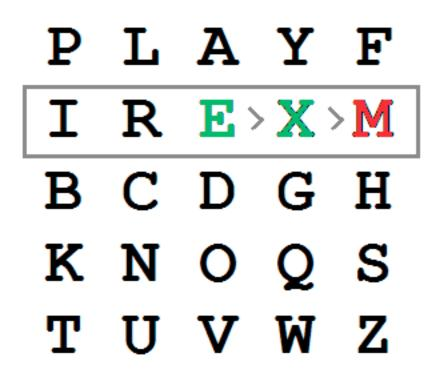
Р	L	Α	Y	F
Ι	R	Ε	Х	Μ
В	С	D	G	н
К	Ν	0	Q	S
Т	U	V	W	Ζ

#### "HI DE THEGOL DINTHE TREXESTUMP" "BM OD ZB XD NA BE KU DM ? ? ...

Р	L	Α	Y	F
Ι	R	Ε	Х	Μ
В	С	D	G	н
К	Ν	0	Q	S
Т	U	V	W	Ζ

#### "HI DE THEGOL DINTHE TREXESTUMP" "BM OD ZB XD NA BE KU DM UI ? ? ...

If the letters appear on the same row of your table, replace them with the letters immediately to right, respectively. Wrap to left, if needed.





Shape: Row Rule: Pick Items to Right of Each Letter, Wrap to Left if Needed



source: wikipedia.org

Р	L	Α	Y	F
Ι	R	Е	Х	Μ
В	С	D	G	н
К	Ν	0	Q	S
Т	U	V	W	Ζ

"HI DE THEGOL DINTHE TREX ES TUMP" "BM OD ZB XD NA BE KU DM UI XM ? ? ...

Ρ	L	A	Y	F
Ι	R	Ε	Х	Μ
В	С	D	G	н
К	Ν	0	Q	S
Т	U	V	W	Ζ

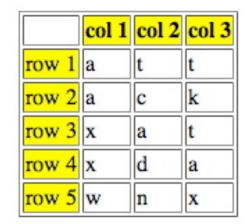
#### "HI DE THEGOL DINTHE TREX ES TUMP" "BM OD ZB XD NA BE KU DM UI XM MO ? ? ...

Ρ	L	Α	Y	F
Ι	R	Ε	Х	Μ
В	С	D	G	н
К	Ν	0	Q	S
Т	U	V	W	Ζ

"HI DE TH EG OL DI NT HE TR EX ES TU MP" "BM OD ZB XD NA BE KU DM UI XM MO UV ? ? ... "HIDE THE GOLD IN THE TREE STUMP" "HI DE THEG OL DI NT HE TREX ES TU MP" "BM OD ZB XD NA BE KU DM UI XM MO UV IF"

How to decrypt it with the key?What betrays Palyfair?How can one break it?

## **Double Transposition**



Permute rows and columns



	col 1	col 3	col 2
row 3	x	t	a
row 5	w	x	n
row 1	a	t	t
row 4	x	a	d
row 2	a	k	с

- Plaintext: attackxatxdawnx
- Ciphertext: xtawxnattxadakc
- Key: matrix size and permutations (3,5,1,4,2) and (1,3,2)

# Cryptanalysis: Terminology

- Cryptosystem is secure if best known attack is to try all keys
- Cryptosystem is **insecure** if any shortcut attack is known
- By this definition, an insecure system might be harder to break than a secure system! Why?



THE UNIVERSITY OF BRITISH COLUMBIA

# one-time pad (OTP)

## **One-Time Pad**

A Vigenère cipher with a random key at least as long as the message

- Provably unbreakable
- Why?

Plain text	DOIT	DONT		
Key	AJIY	AJDY		
Cipher text	D X Q R	DXQR		

 Warning: keys *must* be random, or you can attack the cipher by trying to regenerate the key

# Little Bit of History

 about 95 years ago, January 19, 1917 ...

## Codebook

- Literally, a book filled with "codewords"
- Zimmerman Telegram encrypted via codebook

Februar	13605
fest	13732
finanzielle	13850
folgender	13918
Frieden	17142
Friedenschluss	17149

Modern block ciphers are codebooks!

## Zimmerman Telegram



Arthur Zimmermann (1854-1940) German Foreign Secretary

- One of most famous codebook ciphers ever
- Led to US entry in WWI
- Ciphertext shown here...

en baci	k hereof, which	m, subject to the	ed to 01	N.I.	X	via Gali	119	Datols	U.
GE	RMAN LEO	NOITAT	122	EVI-	$\mathcal{O}$	VIA UAIV	eston	JAN LO 191	1
	MEXICO	a series and a series of	. Č	11	A. Way	Section .		Charles .	
130	13042	13401	8501	115 3	528 41	6 1721	4 6491	11310	
18147	18222	21560	0 1024	7 1151	See Starting	1000	Car Section	Strate GRAMMY	
98092	5905	11311	10392	Standered		21290	5161	39695	
23571	17504	11269	MARCH IN	111110	13550	Lefters and the	17694	4473	
23284	22200	1945		a see la p		400.00	1. S. C.	12137	
1333	4725		States States		13851	Alexand Const		the second second	70
13850	12224	6929	14991	7382	15857	67893	14218	36477	
5870	17553	67893	5870	5454	16102	15217	22801	17138	
21001	17388	7440	23638		C. Performance	14331		23845	
3156	23552	22096	21604	4797	9497	22464	20855	4377	
23610	18140	22260	5905	13347	20420	39689	13732	20667	
6929	5275	18507	52262	1340	22049	13339	11265	22295	言語
10439	14814	4178	6992	8784	7632	7357 6	926 52	262 112	67
21100	21272	9346	9559	22464	15874	18502	18500	15857	
2188	5376	7381	98092	16127	13486	9350	9220 7	6036 142	19
5144	2831	17920	11347	17142	11264	7667	7762	15099 91	10
10482	97556	3569	3670					Sec. 14	15.1
Same Sta	1	Sta Cit	B	EPNSTOPF	F.	11:			1
					A CONTRACTOR OF	Description of the car - the		A CONTRACTOR OF A CONTRACT	1557

### Zimmerman Telegram Decrypted

4э

- British had recovered partial codebook
- Able to fill in missing parts

"We intend to begin on the first of February unrestricted submarine warfare. We shall endeavor in spite of this to keep the United States of america neutral. In the event of this not succeeding, we make Mexico a proposal of alliance on the following basis: make war together, make peace together, generous financial support and an understanding on our part that Mexico is to reconquer the lost territory in Texas, New Mexico, and arizona. The settlement in detail is left to you. You will inform the President of the above most . secretly as soon as the outbreak of war with the United States of America is certain and add the suggestion that he should, on his own initiative, Japan to immediate adherence and at the same time mediate between Japan and ourselves. Please call the President's attention to the fact that the ruthless employment of our submarines now offers the prospect of compelling England in a few months to make peace." Signed, ZINTERNAM.

TELEGRAM RECEIVED.

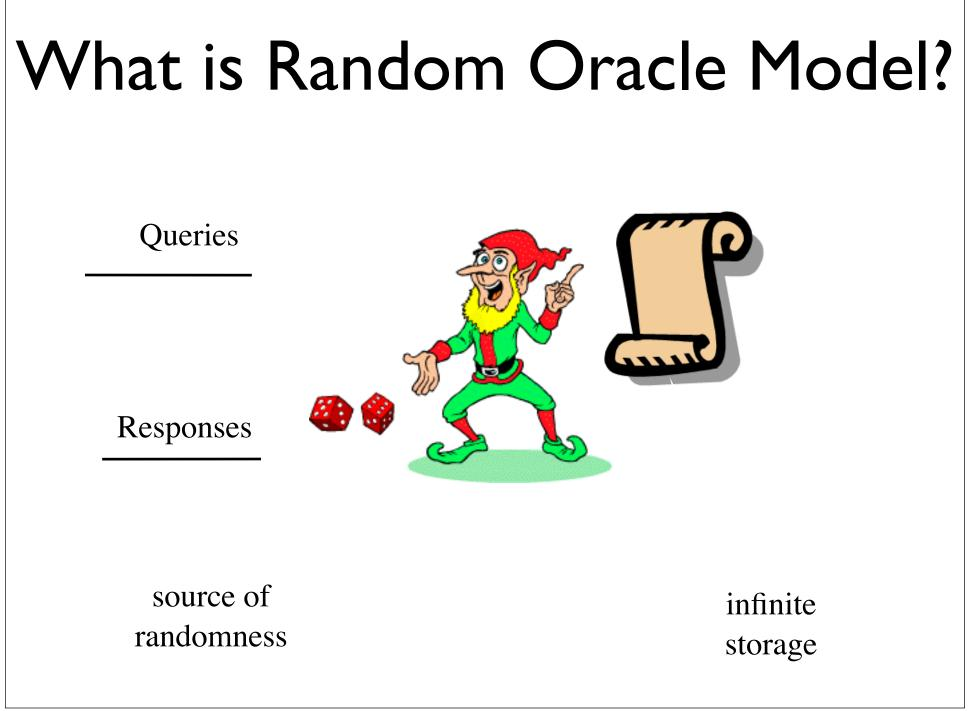
2nd from London # 5747.



THE UNIVERSITY OF BRITISH COLUMBIA

# Random Oracle Model

Read: Anderson 5.3



# Random Function as Random Oracle

Oueries

Responses

In: string of any length



- Applications:
  - One-way functions
  - Hash functions
    - Message digests
    - Time stamping

#### Properties

efficiency -- easy to compute h(x) for any x. one-way -- given any y, it's infeasible to find x, s.t., h(x) = yweak collision resistance -- given x and h(x), it's infeasible to y != x, s.t. h(y) == h(x)strong collision resistance -- infeasible to find any x != y, s.t., h(x) == h(y)

#### Random Generator (Stream Cipher)

as Random Oracle

- In:
  - short string (key)
  - length of the output

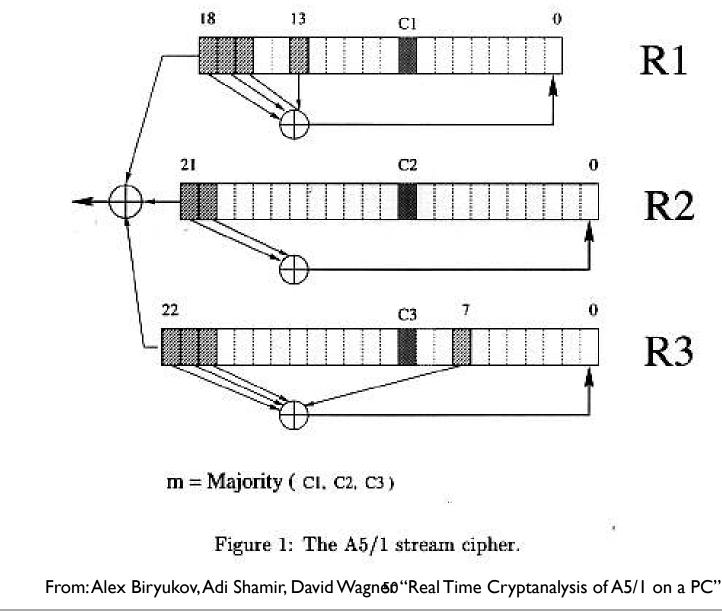


- Out: long random stream of bits (keystream)
- Applications:
  - Communications encryption
  - Storage encryption

Properties

- Should not reuse
  - Use seed

#### Example: A5 stream cipher for GSM



#### Random Permutation (Block Cipher)

as Random Oracle

- In
  - fixed size short string (plaintext) M,
    - DES -- 64 bits
  - Key K

Responses

Queries

- Out
  - same fixed size short string (ciphertext) C

Notation

#### Properties

Invertible

# Summary

- Historical background
  - Caesar, Vigenère, Palyfair, and Double Transpositionciphers
  - One-time pad
  - One-way functions
  - Asymmetric cryptosystems
- The Random Oracle model
  - Random functions: Hash functions
  - Random generators: stream ciphers
  - Random Permutations: block ciphers

